



DIN-Rail CV Decoder

• Dimming interface: DMX512, RDM.

• PWM digital dimming, no alter LED color rendering index.

• Dimming range: 0~100%, LED start at 0.1% possible.

• Max. current output: 16A.

• Full protective plastic housing.

• Suitable for indoor environments.











0-80...384W $4A \times 4CH$ 5-24Vdc



Main Characteristics

Dimming Interface: DMX512. RDM

Input Voltage: 5~24Vdc

Output Voltage: 5~24Vdc

Output Current 4A×4CH Max. 16A

Output Power: Max 80W/192W/384W(5V/12V/24V)

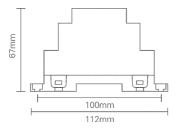
Dimming Range: 0~100% Mounting: DIN-Rail or Screw


Working Temperature: -30℃~55℃

Product Size: L112×W35×H67(mm) Package Size: L114×W37×H70(mm)

Weight(G.W.):

Dimensions

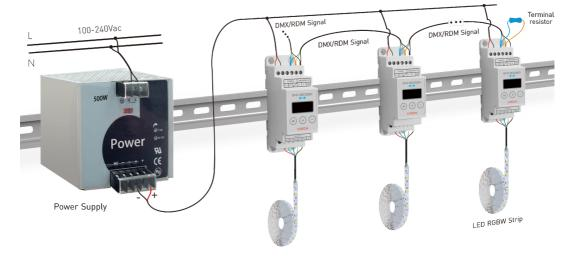






Wiring Diagram

12V lamp connected, loads 0~192W(12V). 24V lamp connected, loads 0~384W(24V).

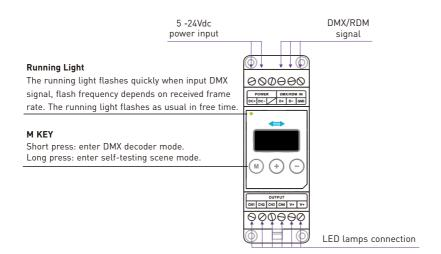


- * An amplifier is needed when more than 32 decoders are connected, signal amplification should not be more than 5 times continuously.
- ★ If the recoil effect occurs because of longer signal line or bad line quality, please try to connect 0.25W 90-120Ω terminal resistor at the end of each line.

Terminal and key description







DMX Decoder Mode.

Address Setting: In DMX Decoder Mode, first press "+" or "-" key to enter address setting.

Changing the DMX initial address when the 3 address value start to flicker. (Range: 001-512)

- ① : Short press to add one more address, long press to add quickly.
- : Short press to subtract one more address, long press to subtract quickly.
- M: Short press to quit.





Long press M and + key at the same time, set the brightness output to linearity curve (C-L).



Long press (M) and (—) key at the same time, set the brightness output to Gamma curve (C-E)



Long press \oplus and \bigcirc key at the same time, check the present luminosity curve.

Self-testing Scene Mode.

Long press "M" key to enter self-testing scene mode.



Adjust brightness by pressing \oplus \bigcirc key. (Range 0-255)

Restore the Default Parameter:

Long press (M) \oplus \bigcirc keys at the same time, Restore the default parameter, digital tube display "RES".

Default Parameters: DMX decoder mode, DMX base address is 1, Gamma curve, self-test in No.1 pattern status.

